

CREDIT GUARANTEE CORPORATION MALAYSIA

REVIEW OF THE YEAR

KEY HIGHLIGHTS

FINANCIAL	
SHARE CAPITAL	LIABILITIES
RM1.8 billion	RM747.3 million
TOTAL INCOME	EQUITY
RM406.5 million	RM4.2 billion
REVENUE	RETURN ON EQUITY*
RM214.5 million	1.2%
NET PROFIT	GUARANTEE RESERVE RATIO*
RM60.1 million	1.7 times
TOTAL ASSETS	COST-TO-INCOME RATIO*
RM5.0 billion	41.1%

* The ratios are calculated by excluding one-off recovery for KMCOB Capital Berhad post disposal of Danajamin and/or Special Purpose Reserve.

ANNUAL REPORT 2022

KEY HIGHLIGHTS

13,159

21,736

13,472

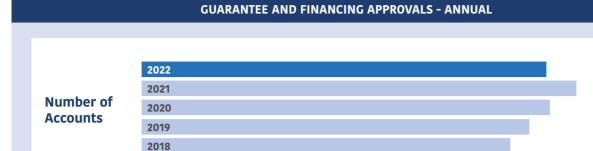
10,827

8,999




CREDIT GUARANTEE CORPORATION MALAYSIA BERHAD

REVIEW OF THE YEAR




RM Value (billion)



GUARANTEE AND FINANCING APPROVALS - CUMULATIVE

Number of Accounts



RM Value (billion)

2022	90.3
2021	86.8
2020	80.7
2019	74.8
2018	70.8

ANNUAL REPORT 2022